Spot ONE

Sensor EAN 4007841 058616 Article number 058616







20.000 h

3000 K

3000K warm-white









Subject to technical modifications











Function description

Wall embellishment in top form. Swivelling sensor-switched LED wall spot ONE Sensor in a clean-cut design and with a light output of 512 lm from 7,47 W. 90° infrared motion detector with up to 10 m reach. Selectable time and twilight threshold. Several spots can be interconnected by cable. Includes replaceable GU-10 LED lamp.

Technical specifications

| Dimensions (L x W x H) | 175 x 97 x 98 mm |
|----------------------------|---|
| With lamp | Yes, LED lamp |
| With motion detector | Yes |
| Manufacturer's Warranty | 3 years |
| Settings via | Potentiometers |
| Version | Sensor |
| PU1, EAN | 4007841058616 |
| Application, place | Outdoors |
| Application, room | outdoors, all round the building, terrace / balcony, courtyard & driveway |
| Colour | Anthracite |
| Includes corner wall mount | No |
| Installation site | wall |
| Installation | Wall, Surface wiring |
| Impact resistance | IK03 |
| IP-rating | IP44 |
| Protection class | I |

| Mechanical scalability | No |
|------------------------------|------------------------------------|
| Reach, radial | $r = 2 \text{ m } (3 \text{ m}^2)$ |
| Reach, tangential | r = 10 m (79 m ²) |
| Photo-cell controller | Yes |
| Luminous flux total product | 512 lm |
| Measured luminos flux (360°) | 512 lm |
| Total product efficiency | 68,5 lm/W |
| Colour temperature | 3000 K |
| Colour variation LED | SDCM5 |
| Lamp | LED can be replaced |
| Soft light start | No |
| Continuous light | selectable |
| Twilight setting | 2 – 1000 lx |
| Time setting | 8 s – 35 Min. |
| Basic light level function | No |
| Main light adjustable | No |
| Twilight setting TEACH | Yes |
| | |

Spot ONE

Sensor EAN 4007841 058616 Article number 058616



Technical specifications

| Ambient temperature | -20 - 40 °C |
|------------------------|--------------------------|
| Housing material | Aluminium |
| Cover material | Plastic, transparent |
| Mains power supply | 220 – 240 V / 50 – 60 Hz |
| Mounting height max. | 2,50 m |
| Slave modeselectable | No |
| Sneak-by guard | No |
| Electronic scalability | No |

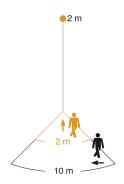
| Interconnection | Yes |
|----------------------------|--------|
| Interconnection via | Cable |
| Output | 7,47 W |
| Colour Rendering Index CRI | = 81 |
| Optimum mounting height | 2 m |
| Detection angle | 90 ° |

Spot ONE

Sensor EAN 4007841 058616 Article number 058616



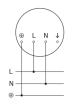
Detection Zone



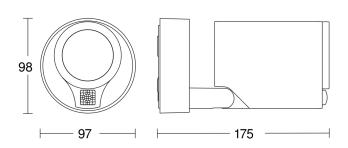
Mögliche Montagehöhe: 1,80 m - 2,50 m

Orange: radial Schwarz: tangential

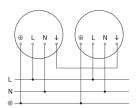
Circuit diagram



Dimension Drawing



Master/master interconnection circuit diagram



Spot ONE

Sensor EAN 4007841 058616 Article number 058616



Master/slave interconnection circuit diagram

